

TERRA VISTA VILLAGE


NEC BASE LINE RD & HAVEN AVE RANCHO CUCAMONGA, CA 91701





Chase Harvey
Partner
charvey@catalystretail.com
Lic. #01954291

Jay Nichols
Managing Partner
jnichols@catalystretail.com
Lic. #01905191



PROJECT OVERVIEW

- Well established newly remodeled neighborhood center anchored by Ralphs and Fitness 19
- ±135,000 sf of gross leasable area on 15.3 acres
- Well traveled intersection
- Part of Terra Vista, a 1,320-acre master planned community with a projected build-out of 8,000 households

STRONG TENANT LINEUP

























5 MILE RADIUS DEMOS

\$139,357

275,073 POPULATION

AVERAGE HOUSEHOLD INCOME

DAYTIME DEMOGRAPHICS

197,715

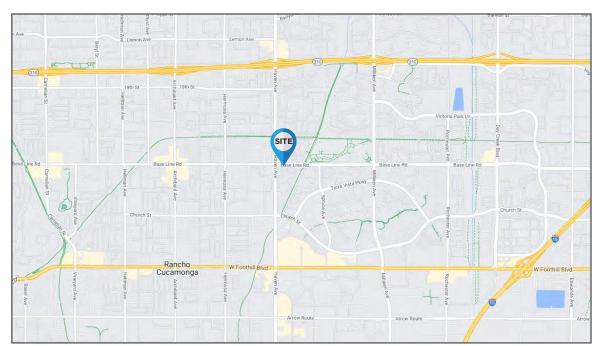
TRAFFIC COUNTS

On Base Line Rd and Haven Ave

67,742 CPD

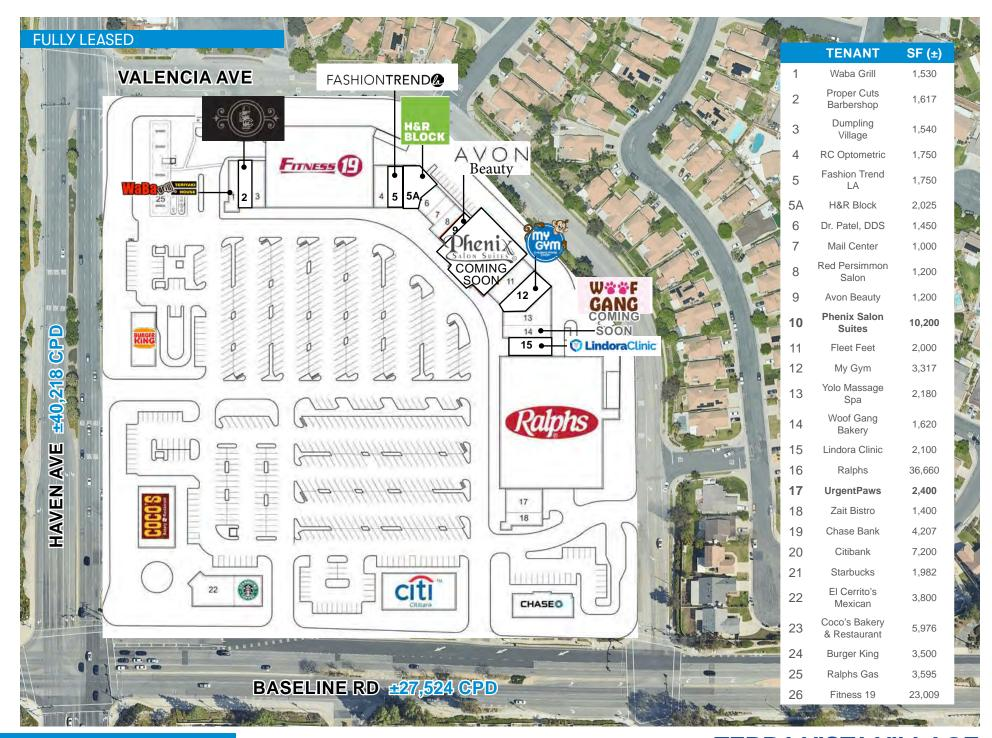
LEWIS











TENANT OVERVIEW



DEMOGRAPHICS

Terra Vista Village	1 mi	3 mi	5 mi
Rancho Cucamonga, CA 91701	radius	radius	radius
Population			
2024 Estimated Population	23,900	137,401	275,073
2029 Projected Population	23,318	137,134	278,509
2020 Census Population	24,777	139,347	276,320
2010 Census Population	24,205	135,180	262,199
Projected Annual Growth 2024 to 2029	-0.5%	-	0.2%
Historical Annual Growth 2010 to 2024	-	0.1%	0.4%
2024 Median Age	36.7	36.1	35.6
Households			
2024 Estimated Households	8,461	48,226	89,855
2029 Projected Households	8,392	49,157	92,871
2020 Census Households	8,746	48,483	89,519
2010 Census Households	8,349	46,373	82,897
Projected Annual Growth 2024 to 2029	-0.2%	0.4%	0.7%
Historical Annual Growth 2010 to 2024	-	0.3%	0.6%
Race and Ethnicity			
2024 Estimated White	39.0%	38.5%	37.8%
2024 Estimated Black or African American	8.0%	8.0%	8.5%
2024 Estimated Asian or Pacific Islander	15.4%	13.0%	12.3%
2024 Estimated American Indian or Native Alaskan	1.5%	1.4%	1.4%
2024 Estimated Other Races	36.1%	39.1%	40.0%
2024 Estimated Hispanic	50.1%	53.1%	52.9%
Income			
2024 Estimated Average Household Income	\$134,986	\$140,014	\$139,357
2024 Estimated Median Household Income	\$97,638	\$110,140	\$108,809
2024 Estimated Per Capita Income	\$47,813	\$49,183	\$45,588
Business			
2024 Estimated Total Businesses	648	7,352	13,748
2024 Estimated Total Employees	3,428	58,575	120,858
2024 Estimated Employee Population per Business	5.3	8.0	8.8
2024 Estimated Residential Population per Business	36.9	18.7	20.0







Offered by Lewis Management Corp., a licensed real estate broker, DRE License #01994759. This information has been obtained from sources believed reliable. We have not verified it and make no guarantee, warranty or representation about it. Any projections, opinions, assumptions or estimates used are for example only and do not represent the current or future performance of the property. You and your property advisors should conduct a careful, independent investigation of the property to determine to your satisfaction the suitability of the property for your needs. Revised: July 7, 2025 10:06 AM

NOW LEASING

TERRA VISTA VILLAGE

NEC BASE LINE RD & HAVEN AVE RANCHO CUCAMONGA, CA 91701



Chase Harvey

charvey@catalystretail.com Lic. #01954291 Jay Nichols

Managing Partner jnichols@catalystretail.com Lic. #01905191